
Attachment A

Quarter 4 Review Presentation Capital Project Images with Budget

Capital Works — Completed Projects 2021/22 Quarter 4 Review


PROJECT COST \$4.3M






PROJECT COST \$2.4M

CITY OF SYDNEY **(4)**





PROJECT COST \$27.1M



GEORGE ST SOUTH PEDESTRIANISATION, BATHURST ST TO RAWSON PL CITY OF SYDNEY (1)



GEORGE ST SOUTH, AT ULTIMO RD





PROJECT COST \$2.0M

GADIGAL AVENUE, POTTER STREET AND CRYSTAL STREET CYCLEWAY, WATERLOO





GADIGAL AVENUE, POTTER STREET AND CRYSTAL STREET CYCLEWAY, WATERLOO





GADIGAL AVENUE, POTTER STREET AND CRYSTAL STREET CYCLEWAY, WATERLOO




PROJECT COST \$2.5M



PROJECT COST \$7.5M


PERRY PARK RECREATION CENTRE, ALEXANDRIA






PERRY PARK RECREATION CENTRE, ALEXANDRIA







Before

PEDESTRIAN CYCLING TRAFFIC CALMING PROGRAM MENTMORE AVE AND MORLEY AVE, ROSEBERY

After

PROJECT COST \$0.6M







Before After

PEDESTRIAN CYCLING TRAFFIC CALMING PROGRAM WOOLLEY STREET, GLEBE

PROJECT COST \$0.3M







Before After

PEDESTRIAN CYCLING TRAFFIC CALMING PROGRAM CARILLON AVENUE, NEWTOWN

PROJECT COST \$0.6M








Before After

PEDESTRIAN CYCLING TRAFFIC CALMING PROGRAM COMMONWEALTH STREET, SURRY HILLS

PROJECT COST \$0.2M







Before After

PEDESTRIAN CYCLING TRAFFIC CALMING PROGRAM RAPER STREET, NEWTOWN

PROJECT COST \$0.1M








Before After


IN ROAD PLANTING SHORT STREET, REDFERN

PROJECT COST \$0.1M





PROJECT COST \$2.6M





PROJECT COST \$1.2M

CITY OF SYDNEY **(4)**



TOWN HALL HOUSE – HOT WATER SYSTEMS UPGRADE








PROJECT COST \$0.1M

CITY OF SYDNEY 🕀



PROJECT COST \$6.7M



PROJECT COST \$10.2M

Capital Works — Major Projects Under Construction 2021-2022 Quarter 4 Review





EXPENDITURE TO DATE \$0.9M PROJECT BUDGET AS AT Q4 \$2.1M






EXPENDITURE TO DATE \$21.7M PROJECT BUDGET AS AT Q4 \$22.1M

DRYING GREEN PARK, GREEN SQUARE









EXPENDITURE TO DATE \$15.8M PROJECT BUDGET AS AT Q4 \$31.2M

GREEN SQUARE TO ASHMORE CONNECTOR, GREEN SQUARE





CITY OF SYDNEY 🐠



MACLEAY ST IMPROVEMENTS, KINGS CROSS

\$12.3M PROJECT BUDGET AS AT Q4 \$12.3M







EXPENDITURE TO DATE \$9.7M PROJECT BUDGET AS AT Q4 \$16.5M





EXPENDITURE TO DATE \$1.3M PROJECT BUDGET AS AT Q4 \$2.8M

CITY OF SYDNEY 🕕



EXPENDITURE TO DATE \$2.9M PROJECT BUDGET AS AT Q4 \$6.0M

CITY OF SYDNEY **(4)**



EXPENDITURE TO DATE \$0.9M PROJECT BUDGET AS AT Q4 \$1.2M



CLYNE RESERVE PLAYGROUND, MILLERS POINT





EXPENDITURE TO DATE \$18.1M PROJECT BUDGET AS AT Q4 \$10.3M

LE .



MACDONALD ST WIDENING WORKS, ASHMORE/ERSKINEVILLE CITY OF SYDNEY 🐵



EXPENDITURE TO DATE \$2.8M PROJECT BUDGET AS AT Q4 \$24.7M



GREEN SQUARE PUBLIC SCHOOL & COMMUNITY SPACES





EXPENDITURE TO DATE \$1.7M PROJECT BUDGET AS AT Q4 \$2.6M



EXPENDITURE TO DATE \$4.0M PROJECT BUDGET AS AT Q4 \$9.6M

ERSKINEVILLE / ALEXANDRIA CYCLEWAY LINKS, ASHMORE STREET CITY OF SYDNEY (4)



ERSKINEVILLE / ALEXANDRIA CYCLEWAY LINKS – HARLEY ST

CITY OF SYDNEY 🐠



EXPENDITURE TO DATE \$4.6M PROJECT BUDGET AS AT Q4 \$8.2M

CITY OF SYDNEY 🐠





EXPENDITURE TO DATE \$0.7M PROJECT BUDGET AS AT Q4 \$1.0M





EXPENDITURE TO DATE \$0.8M PROJECT BUDGET AS AT Q4 \$8.8M

180 GEORGE STREET PLAZA, COMMUNITY SPACE, BIKE FACILITIES AND INNOVATION SPACE THROUGH VPA

CITY OF SYDNEY **(4)**



180 GEORGE STREET PLAZA, COMMUNITY SPACE, BIKE FACILITIES CITY OF SYDNEY (INNOVATION SPACE THROUGH VPA

Capital Works – End 2021/22 Quarter 4 Review